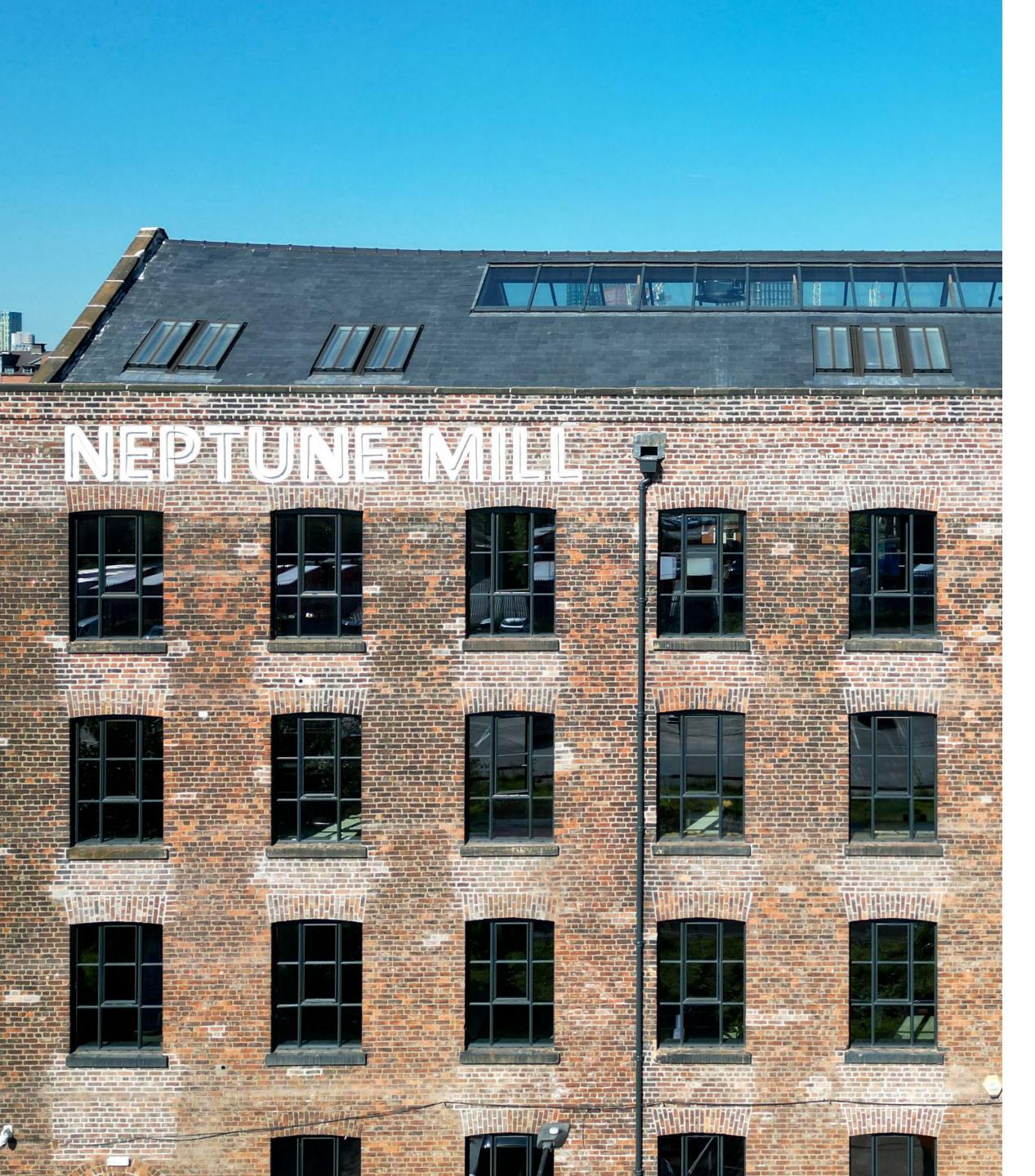


WORKSPACE TO LET. 3,017 - 15,163 SQ FT.

64 CHAPELTOWN ST, MANCHESTER, M1 2WQ

CAPITAL& CENTRIC




MIND NUMBING OFFICES AREN'T OUR THING.

Neptune Mill is a Grade II listed building set to be home to an eclectic mix of creative businesses spread over 5 floors, with an independent café-bar and a new lush, green courtyard. We love it so much, we're bagging a floor for our new HQ.

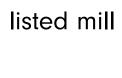
Packed with character, Neptune Mill features original exposed red brick, timber beams and cast iron columns. The space has high ceilings and huge windows that let natural light flood across the room. The floors are fully open plan, giving you the entire floor to spread out.

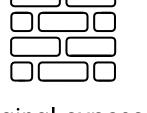
The ground floor café-bar will fuel you and your team with the best brews and eats, and will be the perfect meeting spot for your visitors. Neptune Mill will also feature a few murals, including a huge new piece of street art.

KEY FEATURES.



Grade II listed mill





Original exposed features



Lush, green courtyard



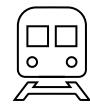
3,017 - 15,163 sq ft



CAT A & fully fitted



Minutes from Northern Quarter & Ancoats



2 mins from Piccadilly Station



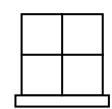
EPC A



Secure bike storage



On-site café-bar



Huge windows



Community events





OLD, BUT NOT OLD FASHIONED.

MIX OF CAT A & FULLY FITTED SPACES

EPC A

ONSITE LANDLORD

EXPOSED BRICK & TIMBER BEAMS

HUGE ALUMINIUM WINDOWS

LED LIGHTING

FITTED OUT WCs

SHOWERS ON EACH FLOOR

24-HOUR ACCESS

KEY FOB ENTRY

LIFT TO ALL FLOORS

SELF-CONTAINED FLOORS

LUSH, GREEN COURTYARD

PRIVATE TERRACE AVAILABLE

SECURE BIKE STORAGE

CAR PARKING NEXT DOOR

FIBRE ENABLED BUILDING



HISTORICALLY HISTORIC.

Named after a lost street in Piccadilly East, Neptune Mill dates back to the 1860s.

Built for industry, the mill played a vital role in transforming Manchester into a manufacturing powerhouse. Original owners Parr, Curtis and Madeley made the cotton spinning machinery that transformed the city into Cottonopolis.

Since then, Neptune Mill has been used for a mix of uses, from making stationary to clothing.

Now, Capital&Centric has restored the Grade II listed building, bringing original features back to their former glory.

THE PLACE TO BE.

FOOD & DRINK.

Cotton cafe-bar | On-site

Balance brewing I 3 minute walk

Sureshot brewing I 3 minute walk

Amato Italian deli | 4 minute walk

Piccadilly Station (Pret, Cafe Nero, M&S, Tortilla,

Sainsburys, Boots) 5 minute walk

Costa Coffee Great Ancoats Street | 5 minute walk

Sainsbury's I 5 minute walk

Cloudwater brewery taproom I 6 minute walk

Track Brewing Co & beer garden I 6 minute walk

Slice Culture Pizza I 6 minute walk

Diecast I 8 minute walk

Ducie Street Warehouse I 8 minute walk

Star & Garter I 8 min walk

Freight Island | 10 minute walk

AMENITY.

Barkside Doggy Daycare I 3 minute walk

New Islington Metrolink I 7 minute walk

Crossfit Ancoats I 7 minute walk

Urban Reform I 7 minute walk

Backyard Cinema I 8 minute walk

Piccadilly Station I 8 minute walk

PARKS & SPACES.

Public Square I 3 minute walk

Pocket Park I 3 minute walk

Mayfield Park | 8 minute walk

New Islington Marina I 9 minute walk

OUR PLACES.

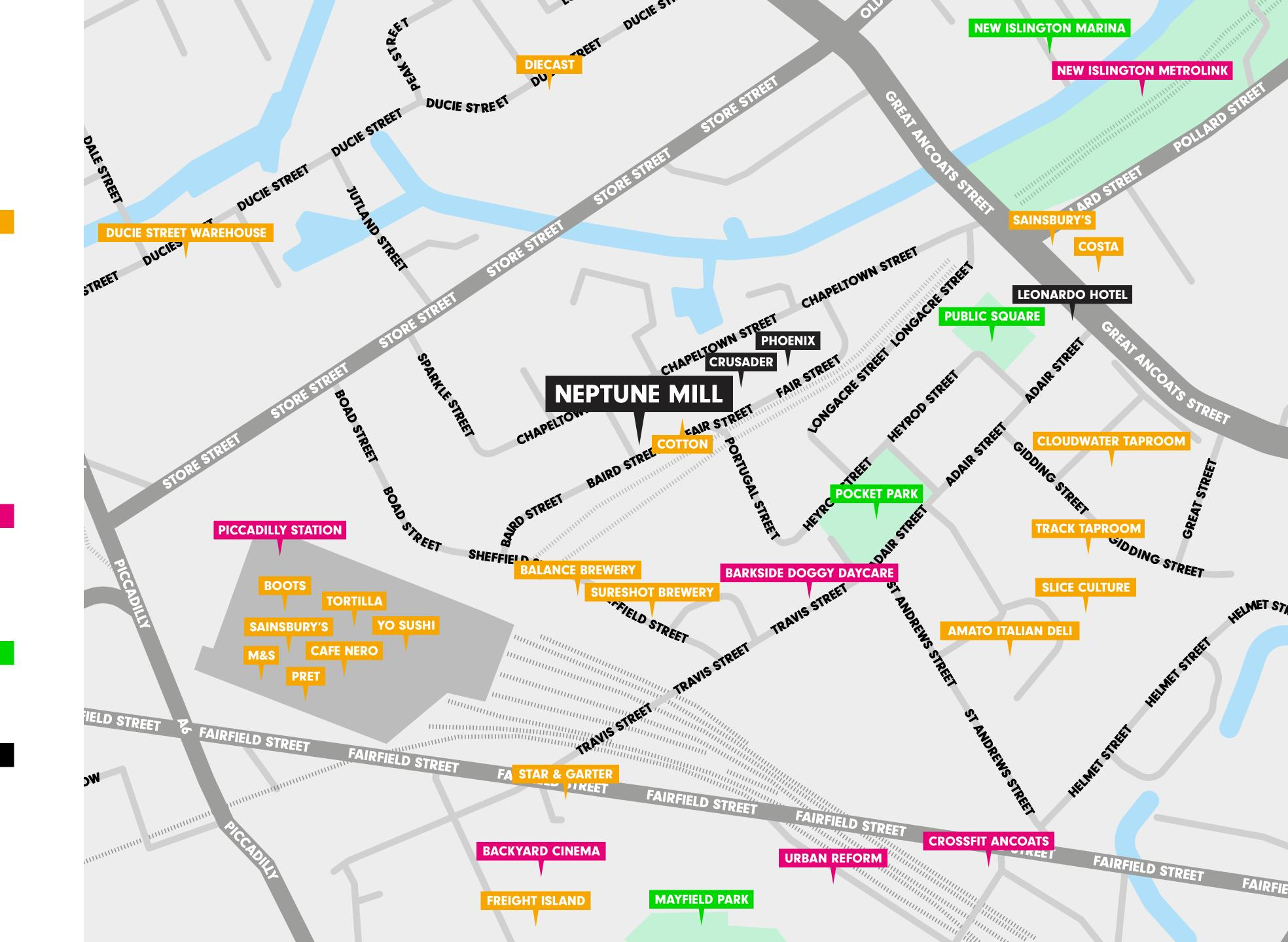
Neptune

Crusader I 1 minute walk

Phoenix I 1 minute walk

Leonardo Hotel I 3 minute walk

Ducie Street Warehouse I 8 minute walk






NEVER DREAD MONDAYS AGAIN.

Each floor of Neptune Mill features top quality design that celebrates the building's best original features, with exposed brick, timber beams and services.

This quality workspace will help you attract and retain top talent as employees seek out social and collaborative teams in a post-Covid world, and help you get your best work done. The open plan floor gives you flexibility to carve up the space to suit your needs and evolve as you grow.

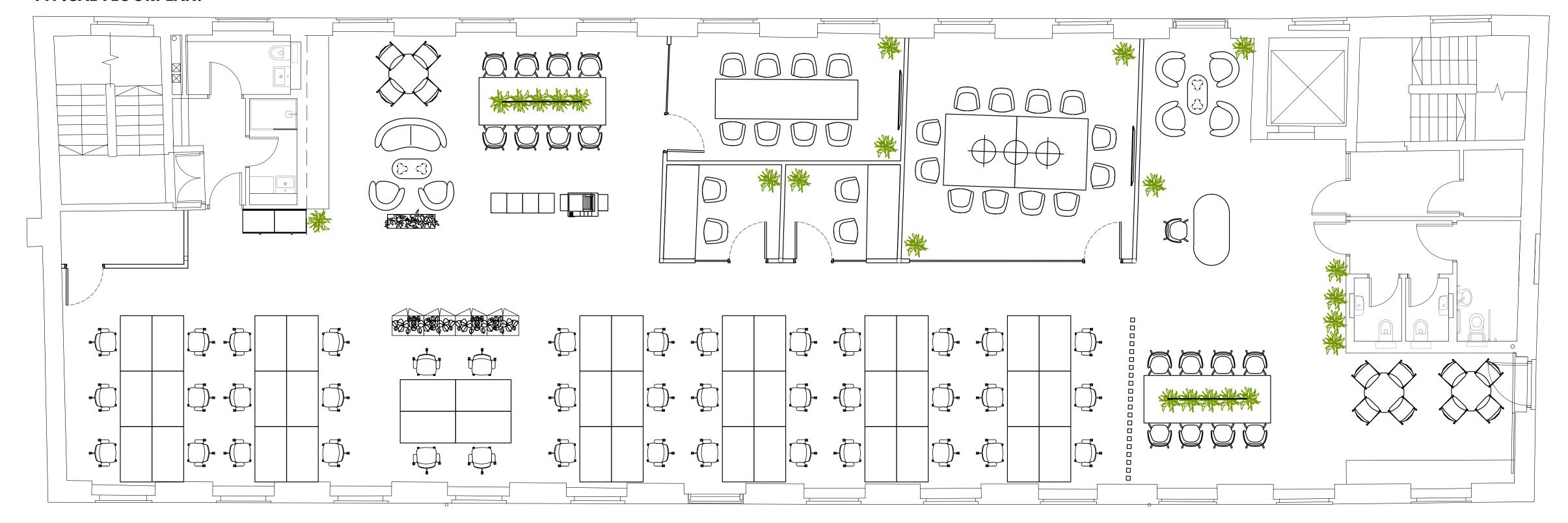
The 3rd floor has access to a private terrace and the top floor has huge rooflights overlooking the city.



THE SPACE.

CAPITAL&CENTRIC CAFÉ-BA	GROUND FLOOR
4,037 SQ F	FIRST FLOOR
4,045 SQ I	SECOND FLOOR
4,064 SQ FT + TERRAC	THIRD FLOOR
3,017 SQ F	FOURTH FLOOR

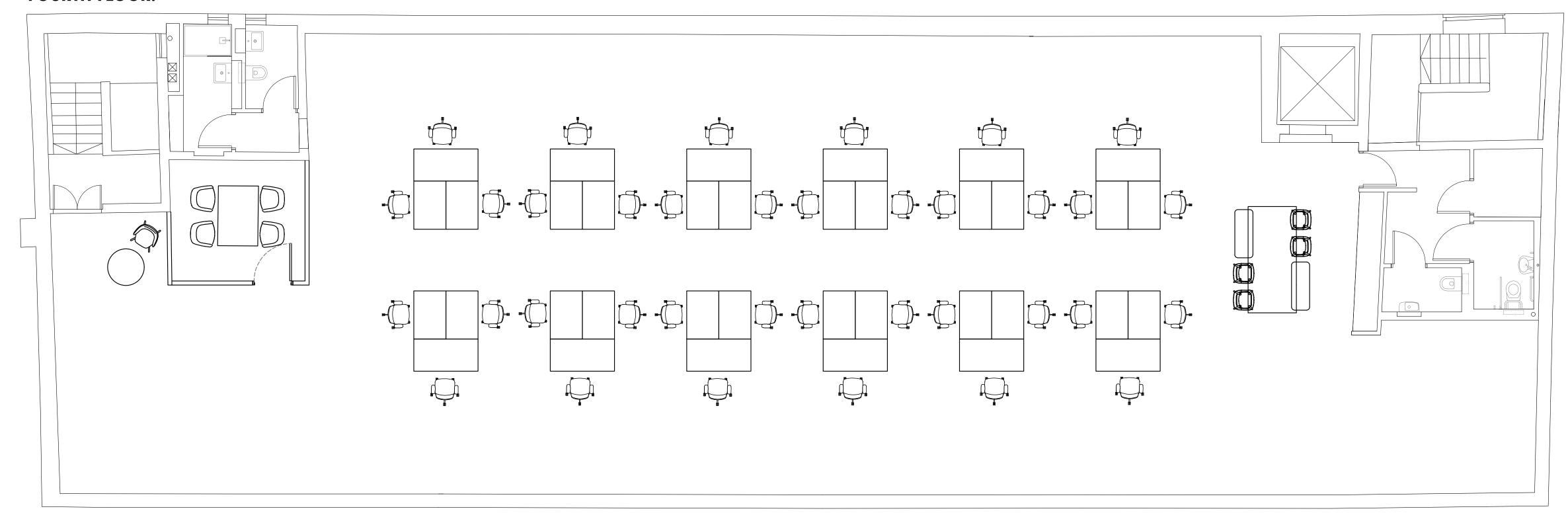
TYPICAL FLOORPLAN.



THE SPACE.

CAPITAL&CENTRIC CAFÉ-BAR	GROUND FLOOR
4,037 SQ FT	FIRST FLOOR
4,045 SQ FT	SECOND FLOOR
4,064 SQ FT + TERRACE	THIRD FLOOR
3,017 SQ FT	FOURTH FLOOR


FOURTH FLOOR.



WORKPLACE WELLNESS.

We know how to make workspace great. Life at Neptune Mill is way more than just four walls and desks.

To help get the best out of your team, we bring the people together through events designed to encourage community, wellbeing, and learning. The events calendar includes yoga sessions, run club, morning HIT classes and Friday drinks.



NOT JUST A PRETTY SPACE.

EPC A.

Super sustainable energy performance which is great for the planet and your pocket.

ACTIVE TRAVEL.

With secure bike storage and showers on each floor and just a short walk from important transport links, we're encouraging people to travel to work by foot, bike or public transport.

REUSING EXISTING BUILDING.

We're saving a shed load of embodied carbon by reusing an existing building.

LED LIGHTING.

Neptune Mill is fitted with LED lighting throughout to reduce energy consumption.

BIODIVERSITY.

We're adding vital green space to the city centre, which will be packed with verdant planting, boosting the area's biodiversity.






REDEFINING THE DAILY GRIND.

Meet Cotton, our onsite cafe-bar brewing up coffee, slinging sarnies and pouring pints.

The Ancoats faves, who have been going in Cutting Room Square for 10 years, have curated a menu of brekkie items, baked goods and their infamous sandwiches, all made at their very own bakery.

The space will transform into a bar in the evenings, making it the perf spot for after work drinks.

As well as keeping you fuelled all through the day, it's a place to welcome your visitors, have meetings and host events in.



INTERESTED?

Fancy setting up shop at Neptune Mill?

Move in today!

Get in touch with our team to have a chat or book in for a viewing.



Harry Skinner | Cushman & Wakefield harry.skinner@cushwake.com 07775 711 136



Richard Dinsdale | Edwards rdinsdale@edwardsprop.com 07801 294 770